Lighting. The Future.





Contents

| Lumi-Plugin | 03 |
|---------------------------------|----|
| Why Lumi-Plugin? | 08 |
| Lumi-Plugin Downlight | 09 |
| + Emergency light | 12 |
| + Sprinkler | 13 |
| + Smoke alarm | 16 |
| + Heat alarm | 17 |
| + CO alarm | 20 |
| + PIR sensor | 2: |
| Removable bulb and connectivity | 23 |
| Before and afters | 2! |
| Dimensions | 27 |
| Testing and warranty | 28 |
| Contactus | 20 |

Lumi-Plugin

Why clutter your ceiling with conventional lighting, fire safety systems and energy saving systems when you can combine them all?

Invented to minimise ceiling installations. Designed to maximise interior style.

Lumi-Plugin Downlights are carefully crafted to be compatible with our Emergency light, Sprinkler, Smoke alarm, Heat alarm, CO alarm, PIR sensor plugins – one light, fits all.

Every technical detail is engineered, tested and developed for seamless integration, effortless installation and flawless protection. Timesaving and cost-saving features like our unique, removable bulbs and quick-connect junction boxes make Lumi-Plugin the best residential fire-rated downlight on the market.









Lumi-Plugin + Emergency light



Lumi-Plugin + Sprinkler



Lumi-Plugin + Smoke alarm



Lumi-Plugin + Heat alarm



Lumi-Plugin + CO alarm



Lumi-Plugin + PIR sensor



Streamlines interiors

Lumi-Plugin combines LED lighting with fire safety and energy-saving innovation to make ceilings and interiors even more beautiful.



Transforms properties

Leading-edge technology. Tapered-edge design. Lumi-Plugin is engineered to integrate seamlessly – every style, every space.



Illuminates possibilities

One downlight. Multiple plugins. Lumi-Plugin gives you the freedom to light interiors without compromising design.



Saves lives

Designed to detect. Invented to protect. Lumi-Plugin is the essential lighting solution for safer and smarter properties.





Why Lumi-Plugin?

Beautiful lighting no longer needs to compete for ceiling space with fire safety systems.

Now you can create the ultimate, streamlined interiors and easily install all of the essential fire safety systems with Lumi-Plugin without compromising on design.

Our innovative downlights and range of plugins, including Emergency lights, Sprinklers, Smoke alarms, Heat alarms, CO alarms, PIR sensors, make Lumi-Plugin the revolutionary lighting solution that helps to save space, time, energy, costs and lives, so architects can take care of the rest.

- Innovative, modular and versatile downlighting solution
- All plugins are compatible and interchangeable
- Streamlining design makes ceilings more beautiful
- Transforms commercial and residential developments
- Easy installation—saving time, energy and costs
- Lasy installation saving time, energy and
- Protects properties and people's lives



LP110 Lumi-Plugin Downlight

LP110WH3K / LP110WH4K

600 Lumens | IP65 Rating | Fire Rated 30/60/90

More than a light. Our sleek, tapered-edged downlight is compatible with all of our innovative, interchangeable plugins to streamline ceilings and save lives. All Lumi-Plugin Downlights are guaranteed for five years or 50,000 hours.

| Downlight specification | |
|------------------------------|---|
| Lumens | 600 |
| Wattage | 8.5W |
| Voltage | 220-240 ACV |
| Dimmable | Trailing Edge |
| Fire rated | 30/60/90 - Solid Joist 30 - Webbed Joist & I-Joist |
| Built in driver | Yes |
| Colour temperature | 3000K/4000K |
| Cut out size | 92mm |
| Warrenty / hours | 5 years / 50,000 hours |
| Colour rendering index (CRI) | >85 |
| Beam angle | 100 |
| Product depth / diameter | 55mm / 110mm |
| kWh per 1000hr life | 8.5 kWh |
| Luminaiure efficacy | 64 lm/w |



Tested to: BS EN 60598-1, BS EN 60598-2-2 & EN 1365-2014

Features









IP rated









Fire rated 30/60/90

(€











Lumi-Plugin + Emergency light

LP110WH3KEM / LP110WH4KEM

Battery assisted up to three hours | IP20 Rating | Fire Rated 30/60/90

Engineered to blend in until the event of a fire. Our Emergency light plugin sits inside a Lumi-Plugin Downlight – always on standby to guide you to a place of safety.

| Emergency light specification | |
|---------------------------------|--------------------------------|
| Input voltage | 4V DC Max |
| Power rating | 3W |
| Max. forward current | 700mA |
| Input current & PF | $2.9W - 26mA - \lambda = 0.45$ |
| Duration | 3 hours |
| Ambient temperature | 0°C to +50°C |
| Max. case temperature | 70°C |
| Max. battery temperature | 55°C |
| Mains input terminal | 0.5mm - 1.5mm |
| Battery fuse | Internal |
| Battery discharge current | 1000mA ± 150mA |
| Ingress protection | IP20 |
| Battery type | High temp - 3KRMU33/62 |
| Battery pack | 3.6V 4.5Ah NiCd |
| Charge current | 200mA ± 50mA |
| Recharge period | 24 hours |
| Light source | Samsung LH315B |
| Beam angle | 110° |
| Light source colour temperature | 6500K |
| | |



(

sted to: BS EN 61347-2-7:20



Lumi-Plugin + Sprinkler

LP110WH3KSPK / LP110WH4KSPK

Suitable for concealed sprinkler systems | IP54 Rating | Fire Rated 30/60/90

Our Sprinkler plugin safely delivers a fire suppressing supply of water from the centre of a Lumi-Plugin Downlight, ensuring no water or electricity mix – it's like having your own firefighter in every room.

| Sprinkler specification | |
|-------------------------|--|
| Brand | Rapidrop – RD107 & RD205 |
| K factor | 5.6 |
| Response | Quick response |
| Max. working pressure | 12.1 bar (175 psi) |
| Link | Fusible link |
| Temperature rating | Sprinkler: 72°C (162°F) Cover plate: 60°C (140°F) |
| Cover plate size | 60mm (2-3/8") |
| Vertical adjustment | 9.5mm (3/8") |













Lumi-Plugin + Smoke alarm

LP110WH3KMBWSA / LP110WH4KMBWSA

World's smallest smoke alarm | Battery back-up | Wireless connectivity

This plugin is the world's smallest, mains-powered, Smoke alarm. Fitted inside the centre of a Lumi-Plugin Downlight, it blends in seamlessly and connect wirelessly to our heat alarms to protect the entire property.

| Smoke alarm specification | | |
|---------------------------|---|--|
| Operation AC/DC | 110V AC, 230V AC | |
| Battery type | Non replaceable 10 year battery | |
| Power consumption | 161mAh in non-alarm condition | |
| Interlink frequency | 868MHZ | |
| Range | Minimum 100m in open field | |
| Sound | Audible indicator min. 85dB @ 3 metres in anechoic successive tones | |
| Warranty | 10 years | |



Tested to: EN14604:2005 + AC:2008

WIRELESS.





Lumi-Plugin + Heat alarm

LP110WH3KMBWHA / LP110WH4KMBWHA

World's smallest heat alarm | Battery back-up | Wireless connectivity

This plugin is the world's smallest, mains-powered, Heat alarm. Designed to link with our Smoke alarm plugins to offer complete coverage, rapid connectivity and clutter-free ceilings.

| Heat alarm specification | | |
|--------------------------|---|--|
| Operation AC/DC | 110V AC / 230V DC | |
| Battery type | Non replaceable 10 year battery | |
| Power consumption | 145mAh in non-alarm condition | |
| Interlink frequency | 868MHZ | |
| Range | Minimum 100m in open field | |
| Sound | Audible indicator min. 85dB @ 3m in anechoic successive tones | |
| Operating temperature | +4°C to +38°C (tested 0°C to 55°C) | |
| Operating humidity | Up to 95% RH non-condensing | |
| Warranty | 10 years | |













Lumi-Plugin + CO alarm

LP110WH3KCOA / LP110WH4KCOA

World's smallest CO alarm | Battery back-up

Protect against the silent killer with our interchangeable and easy-to-fit Carbon Monoxide alarm plugin. Designed to stay out of sight and give you peace of mind.

| Powered by a non replaceable CR123A lithium battery 16000mAh |
|--|
| Minimum 10-year life in normal operating conditions |
| 10 years after manufacturing date |
| Audible indicator min. 85dB @ 3m in anechoic chamber |
| +4°C to +38°C (tested 0°C to 55°C) |
| Up to 90% RH non-condensing |
| |



Tested to: FN 50291-1:2010+A1:2012





Lumi-Plugin + PIR sensor

LP110WH3KMPIR / LP110WH4KMPIR

Mains powered | Energy saving | Connect up to 8 Lumi-Plugin Downlights

Our automatic PIR sensor plugin helps you to reduce energy costs by activating the lighting system only when a space is in use. Easy to install in Lumi-Plugin Downlights – they'll take care of your property, and the planet too.

| PIR sensor specification | |
|--------------------------|------------------------|
| Power source | 220-240/AC |
| Power frequency | 50Hz |
| Ambient light | <3-2000 LUX adjustable |
| Time delay | Min. 10sec, max. 15min |
| IP rating | IP54 |
| Detection range | 360 degrees |
| Detection distance | 6m max. |
| Working temperature | -20°C to 40°C |
| Power consumption | 0.5W |
| Working humidity | <93%RH |
| Rated load | Max 800W |
| Installation height | 2-4 metres |
| Detection moving speed | 0.6-1.5 m/s |









Removable Bulb

Dimmable and replaceable, our continuous halo LED 3000K/4000K bulbs beam 600 Lumens from every downlight. Unlike other LED downlights that require you to change the whole unit when they fail, our downlights only need you to change the low voltage bulb without effecting the Plugin in the centre. It's simply illuminating, especially as Lumi-Plugin use Samsung LED chips that deliver 64 Lumens per Watt.

Quick-Connect Junction Box

Installing Lumi-Plugin couldn't be easier, or quicker. With our new built-in driver fitted on the inside you just need to connect our screwless junction box on the outside. Simply, daisy-chain Lumi-Plugin Downlights together. Let us know how easy you find it to install – we'd love to know if it ticks all of your boxes.



Lumi-Plugin has allowed us to keep the open plan we liked without spoiling the look of the period building. In fact, you can't see the sprinklers or the fire alarms as they are hidden in the ceiling lights. The system is great."

Before and afters



Refore



After

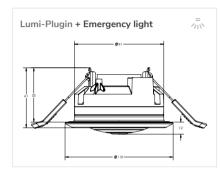


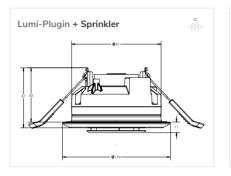
Before

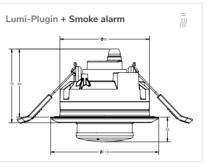


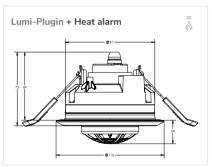
After

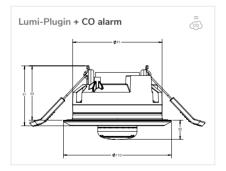
Dimensions

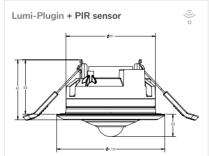












Testing and warranty

We guarantee you'll love Lumi-Plugin. All of our products are 100% tested and rated to ensure they exceed the highest product quality, energy, and safety standards before they leave our factory. Pick you Lumi-Plugin and check it here.

We give a minimum of a 5 year warranty on all or products so if you have a problem just give us a call and we will sort it.

| Testing & warranty | |
|-------------------------------|--|
| Lumi-Plugin Downlight | BS EN 60598-1, BS EN 60598-2-2 |
| Lumi-Plugin + Emergency light | BS EN 61347-2-7:2012 |
| Lumi-Plugin + Sprinkler | LPS 1048 and residential installations to BS 9251:2014 |
| Lumi-Plugin + Smoke alarm | EN14604:2005 + AC:2008 Complies to BS 5839: Part 6 Grade D |
| Lumi-Plugin + Heat alarm | Complies to BS 5839: Part 6 Grade D |
| Lumi-Plugin + CO alarm | EN50291-1 |
| Lumi-Plugin + PIR sensor | EN 61058-1: 2002+ A2:2008 |

All Lumi-Plugin products are CE marked

Fire Rating to EN 1365-2014

2002/96/EC - Waste Electrical & Electronic Equipment (WEEE) No: WEE/AU4375YF

2011/65/EU - Restriction of the use of certain Hazardous Substances in EEE (RoHS)

(EC) No 1907/2006 - The Registration, Evaluation, Authorisation and Restriction of Chemicals (REACH)

DOP – all available at lumi-plugin.com

Contact us

Got a question?

Every member of our team is highly trained and always happy to talk you through any technical questions you may have. Give us a call or email us – we're here to support you however we can.

Find your nearest Lumi-Plugin stockists and sign up to our newsletter at lumi-plugin.com.



Ask our advice. Find out more. Get in touch.

+44 (0) 3303 801 329 hello@lumi-plugin.com

Specifications are subject to change.

Sleep Safe Systems Limited trading as Lumi-Plugin

UK Company Number: 9152482

Registered address: Lindenmuth House Lindenmuth Way, Greenham Business Park Newbury, Berkshire RG19 6HW

Smaller. Smarter. Safer.